

July 18, 2007

Technical Training Announcement

As previously announced, this coming Wednesday (July 25, 2007) at 12:00 PM, CST, the Samsung Technical Certification Training Department will host its next bi-weekly webinar to help you better understand how to obtain technical certifications on our products. Please note that this webinar is limited to 25 users and is conducted on a first come first serve basis. The following topics will be covered:

- Accessing Training Information such as:
 - Course Descriptions
 - Certification Paths shows course prerequisites
 - Training Schedule for instructor lead training
 - o Registration forms for:
 - instructor lead training
 - online training
- Accessing the Online Training Server
 - Logging on
 - Course catalog
 - Registering for courses
 - Launching courses

The following are the webinar details:

- Date/Time
 - Wednesday, July 25, 2007
 - o Time 12:00 PM. CST
- Connecting to Webex web site:
 - URL https://samsungusa.webex.com/samsungusa
 - o Meeting number 571 682 508
 - Meeting password: samsung
- Calling the Conference Bridge:
 - Call in number (for audio) dial 1-877-776-7842
 - o Participant Code: 0146107

Samsung Telecommunications America Business Communication Systems 1000 Klein Road, #200 Plano, TX 75074 Phone: 972-801-6105; Fax: 972-801-6195

Email: BCS.Training@Samsung.com

To participate in the Webinar, perform the following:

 Hold down your Ctrl key, then click on the following URL: https://samsungusa.webex.com/samsungusa

If your browser does not launch and display the **Webex Meeting Center** page (shown in Figure 1 below), then cut and paste the URL into your browser and click the "go" button.

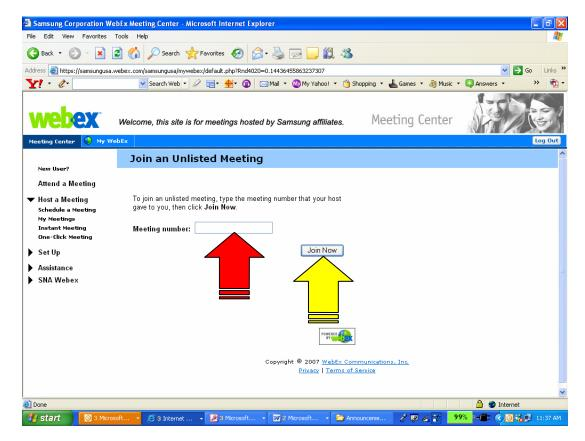


Figure 1 – Webex Meeting Center Page

- 2. Enter the Meeting Number (**571 682 508**) into the "Meeting number" input field (the red arrow in Figure 1 above).
- 3. Click the "Join Now" button (the yellow arrow in Figure 1 above).

If you get a pop up window that says to install "Active X Control", continue with Step 4 on the next page. If you do not need to install the Active X Control download, continue with Step 6.

4. Click on the Information Bar at the top of the page and then select "Install Active X Controls" (red arrow) as shown in Figure 2 below:

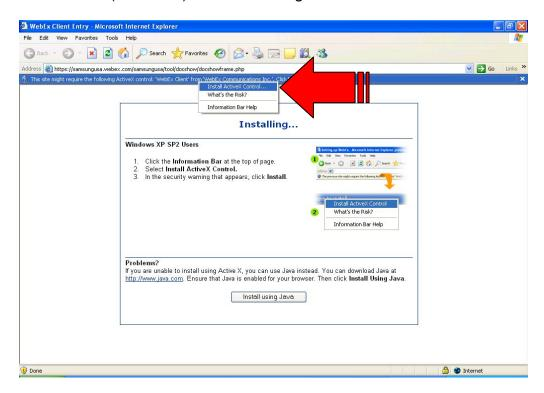


Figure 2 – Installing Active X Controls

5. When the Security Warning window pops up, click on the "**Install**" button as shown in Figure 3 below:



Figure 3 – Security Window

Samsung Telecommunications America Business Communication Systems 1000 Klein Road, #200 Plano, TX 75074 Phone: 972-801-6105; Fax: 972-801-6195

Phone: 972-801-6105; Fax: 972-801-619 Email: BCS.Training@Samsung.com

6. Enter your Name, E-mail Address and Meeting Password (the Meeting Password is "samsung") into the login window (see Figure 4 below) and click "**OK**".

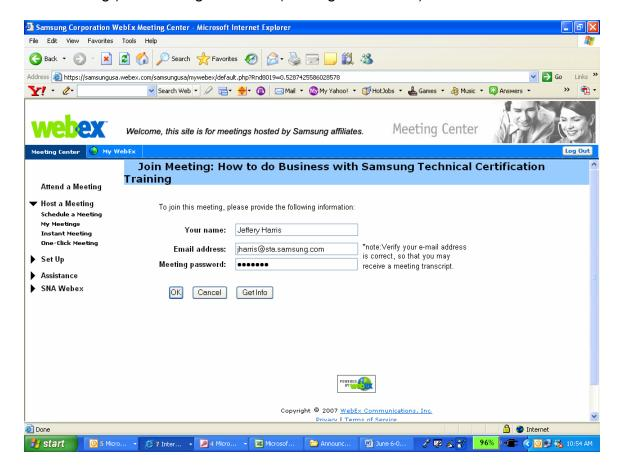


Figure 4 - Login Window

7. After logging in, you will be connected to the meeting and see the screen displayed in Figure 5 (on next page).

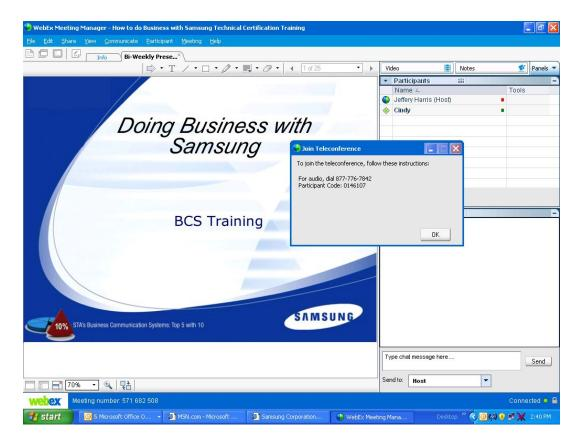


Figure 5 – Meeting Window

- 8. Now that you are viewing the presentation, to listen to the presenter, dial the conference bridge and then enter the participant code as follows:
 - Conference number: 1-877-776-7842
 - Participant Code: 0146107

You are now ready for the meeting.

If you have any questions regarding this notice, please contact BCS Technical Certification Training at 972-801-6105.