

October 11, 2007

Webinar, October 17, 12:00 PM CST Announcement

This coming Wednesday, (October 17, 2007) at 12:00 PM, CST, Samsung Technical Certification Training Department will host its next webinar to help you better understand how to obtain technical certifications on our products. Please note that this webinar is limited to 25 users and is conducted on a first come first serve basis. The following topics will be covered:

- Accessing Training Information:
 - o Course Descriptions
 - Certification Paths shows course prerequisites
 - o Training Schedule for instructor led training
 - o Registration forms for:
 - instructor led training
 - online training
- Accessing the Online Training Server:
 - Logging on
 - Course catalog
 - Registering for courses
 - o Launching Courses

Following are the Webinar Details:

- Date/Time
 - Wednesday, October 17, 2007
 - Time 12:00 PM, CST
- Connecting to Webex Web Site:
 - o URL https://samsungusa.webex.com/samsungusa
 - Meeting number 571 682 508
 - Meeting password: samsung
- Calling the Conference Bridge:
 - Call in number (for audio) dial 1-877-776-7842
 - o Participant code: 0146107

Samsung Telecommunications America Business Communication Systems 1000 Klein Road, #200 Plano, TX 75074 Phone: 972-801-6105; Fax: 972-801-6195 Email: BCS.Training@Samsung.com

To participate in the Webinar, perform the following:

 Hold down your Ctrl key, then click on the following URL: https://samsungusa.webex.com/samsungusa

If your browser does not launch and display the **Webex Meeting Center** page (shown in Figure 1 below), then cut and paste the URL into your browser and click the "go" button.

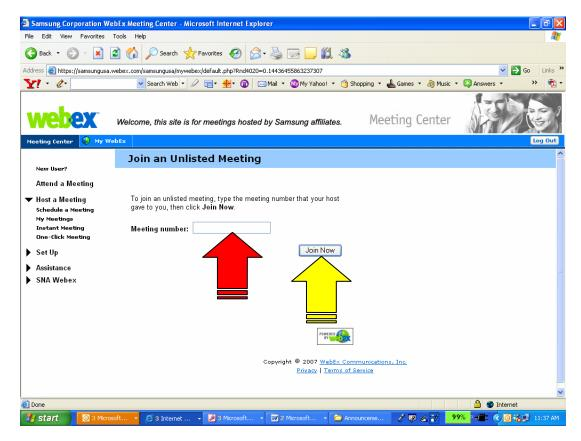


Figure 1 – Webex Meeting Center Page

- 2. Enter the Meeting Number (**571 682 508**) into the "Meeting number" input field (the red arrow in Figure 1 above).
- 3. Click the "Join Now" button (the yellow arrow in Figure 1 above).

If you get a pop-up window that says to install "Active X Control", continue with Step 4 on the next page. If you do not need to install the Active X Control download, continue with Step 6.

Samsung Telecommunications America Business Communication Systems 1000 Klein Road, #200 Plano, TX 75074 Phone: 972-801-6105; Fax: 972-801-6195 Email: BCS.Training@Samsung.com

4. Click on the Information Bar at the top of the page and then select "Install Active X Controls" (red arrow) as shown in Figure 2 below:

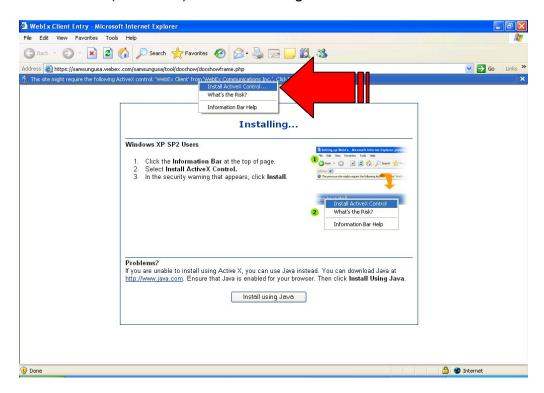


Figure 2 – Installing Active X Controls

5. When the Security Warning window pops up, click on the "**Install**" button as shown in Figure 3 below:



Figure 3 - Security Window

Samsung Telecommunications America Business Communication Systems 1000 Klein Road, #200 Plano, TX 75074 Phone: 972-801-6105; Fax: 972-801-6195

Email: BCS.Training@Samsung.com

6. Enter your Name, E-mail Address and Meeting Password (the Meeting Password is "samsung") into the login window (see Figure 4 below) and click "**OK**".

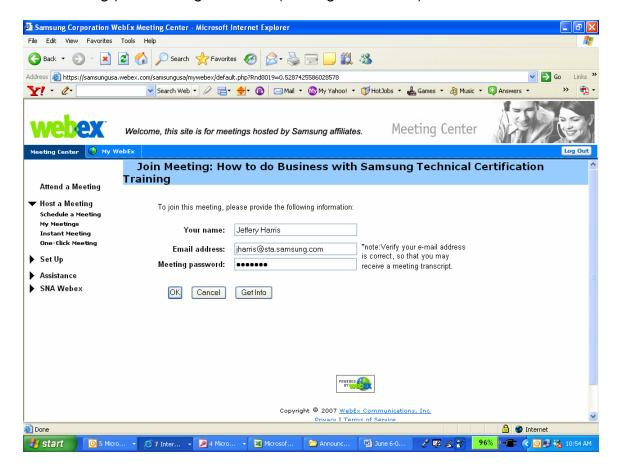


Figure 4 - Login Window

7. After logging in, you will be connected to the meeting and see the screen displayed in Figure 5 (on next page).

Email: BCS.Training@Samsung.com

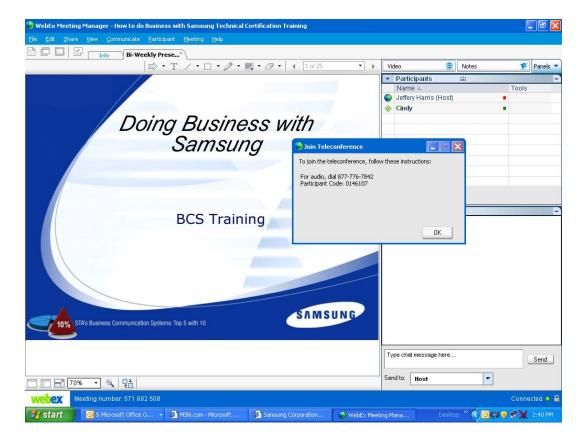


Figure 5 – Meeting Window

- 8. Now that you are viewing the presentation, to listen to the presenter, dial the conference bridge and then enter the participant code as follows:
 - Conference number: 1-877-776-7842
 - Participant Code: 0146107

You are now ready for the meeting.

If you have any questions regarding this notice, please contact BCS Technical Certification Training at 972-801-6105.